


## **CITY OF BALTIMORE**

**DISPARITY STUDY** 

Final Presentation

44%



Agenda

City of Baltimore Disparity Study

MGT

**Disparity Study Overview** 


Utilization


Availability

**Disparity** 

Commendations/Recommendations

Q&A








Thousands of projects with public sector organizations

## Nationally recognized public sector consultants

We are nationally respected leaders in public sector management consulting who equip our clients with thorough, innovative solutions so they can better serve their agency, stakeholders, and community.

We power the work of the public professional to advance the lives of the citizens they serve.





### **Project Understanding & Overview**





### City's Market Area ("Market Area")

CONSTRUCTION	Amount	Percent	
Inside City of Baltimore Marketplace MSA	\$1,907,492,472.78	86.38%	
Outside City of Baltimore Marketplace MSA	\$300,720,095.36	13.62%	
CONSTRUCTION TOTAL	\$2,208,212,568.14	100.00%	
ARCHITECTURE & ENGINEERING	Amount	Percent	
Inside City of Baltimore Marketplace MSA	\$206,042,498.05	92.80%	
Outside City of Baltimore Marketplace MSA	\$15,984,735.92	7.20%	
ARCHITECTURE & ENGINEERING TOTAL	\$222,027,233.97	100.00%	
GOODS & OTHER SERVICES	Amount	Percent	
Inside City of Baltimore Marketplace MSA	\$557,205,526.01	71.13%	
Outside City of Baltimore Marketplace MSA	\$226,188,575.26	28.87%	
GOODS & OTHER SERVICES TOTAL	\$783,394,101.27	100.00%	
PROFESSIONAL SERVICES	Amount	Percent	
Inside City of Baltimore Marketplace MSA	\$83,217,284.01	50.96%	
Outside City of Baltimore Marketplace MSA	\$80,075,444.15	49.04%	
PROFESSIONAL SERVICES TOTAL	\$163,292,728.16	100.00%	
ALL BUSINESS CATEGORIES	Amount	Percent	
Inside City of Baltimore Marketplace MSA	\$2,753,957,780.85	81.55%	
Outside City of Baltimore Marketplace MSA	\$622,968,850.69	18.45%	
ALL BUSINESS CATEGORIES TOTAL	\$3,376,926,631.54	100.00%	


Baltimore-Columbia-Towson MSA (Baltimore City, Baltimore County, Anne Arundel County, Carroll County, Harford County, Howard County, Queen Anne's County), plus
Montgomery County, and Prince George's
County, MD

## **M/WBE** Utilization

BUSINESS OWNERSHIP CLASSIFICATION	ALL	CONSTRUCTION	A&E	GOODS & OTHER SERVICES	PROFESSIONAL SERVICES
African American	\$416,701,494.70	\$334,094,603.56	\$16,100,181.77	\$59,789,747.02	\$6,716,962.35
Asian American	\$79,551,295.77	\$17,660,759.31	\$49,721,104.87	\$7,099,480.35	\$5,069,951.24
Hispanic American	\$207,578,560.55	\$200,939,896.03	\$1,024,797.00	\$5,235,978.52	\$377,889.00
Native American	\$32,182,827.60	\$31,758,301.17	\$63,207.79	\$361,318.64	\$0.00
Total MBE Firms	\$736,014,178.62	\$584,453,560.07	\$66,909,291.43	\$72,486,524.53	\$12,164,802.59
Non-Minority Female	\$254,079,897.55	\$152,992,599.02	\$22,000,510.63	\$67,696,423.81	\$11,390,364.09
Total M/WBE Firms	\$990,094,076.17	\$737,446,159.09	\$88,909,802.06	\$140,182,948.34	\$23,555,166.68
Non-MWBE	\$2,386,832,555.37	\$1,470,766,409.05	\$133,117,431.91	\$643,211,152.93	\$139,737,561.48
TOTAL	\$3,376,926,631.54	\$2,208,212,568.14	\$222,027,233.97	\$783,394,101.27	\$163,292,728.16
BUSINESS OWNERSHIP CLASSIFICATION	ALL	CONSTRUCTION	A&E	GOODS & OTHER SERVICES	PROFESSIONAL SERVICES
CLASSIFICATION	(%)	(%)	(%)	(%)	(%)
African American	12.34%	15.13%	7.25%	7.63%	4.11%
Asian American	2.36%	0.80%	22.39%	0.91%	3.10%
Hispanic American	6.15%	9.10%	0.46%	0.67%	0.23%
Native American	0.95%	1.44%	0.03%	0.05%	0.00%
Total MBE Firms	21.80%	26.47%	30.14%	9.25%	7.45%
Non-Minority Female	7.52%	6.93%	9.91%	8.64%	6.98%
Total M/WBE Firms	29.32%	33.40%	40.04%	17.89%	14.43%
Non-MWBE	70.68%	66.60%	59.96%	82.11%	85.57%
TOTAL	100.00%	100.00%	100.00%	100.00%	100.00%

## **DOBE/VOBE/LGBTQBE** Utilization

BUSINESS OWNERSHIP CLASSIFICATION	ALL	CONSTRUCTION	A&E	GOODS & OTHER SERVICES	PROFESSIONAL SERVICES
DOBE	\$633,564.93	\$341,249.01	\$292,315.92	\$0.00	\$0.00
VOBE	\$1,317,829.68	\$269,284.27	\$0.00	\$797,734.52	\$250,810.89
LGBTQ	\$0.00	\$0.00	\$0.00	\$0.00	\$0.00
TOTAL	\$1,951,394.61	\$610,533.28	\$292,315.92	\$797,734.52	\$250,810.89
BUSINESS OWNERSHIP	ALL	CONSTRUCTION	A&E	GOODS & OTHER SERVICES	PROFESSIONAL SERVICES
CLASSIFICATION	(%)	(%)	(%)	(%)	(%)
DOBE	0.02%	0.02%	0.13%	0.00%	0.00%
VOBE	0.04%	0.01%	0.00%	0.10%	0.15%
LGBTQ	0.00%	0.00%	0.00%	0.00%	0.00%



# **A**vailability

	AFRICAN AMERICAN	ASIAN AMERICAN	HISPANIC AMERICAN	NATIVE AMERICAN	MBE	NON- MINORITY FEMALE	M/WBE
CONSTRUCTION	9.70%	2.25%	5.64%	0.36%	17.94%	21.50%	39.44%
A&E	10.19%	6.27%	5.74%	0.81%	23.01%	25.45%	48.46%
PROFESSIONAL SERVICES	14.62%	12.14%	3.38%	0.91%	31.05%	16.36%	47.41%
GOODS & SERVICES	12.17%	3.95%	2.48%	1.51%	20.11%	23.02%	43.13%
Total	10.54%	3.39%	4.80%	0.68%	19.41%	21.87%	41.28%



# **Disparity**

Procurement Category	All	Architecture & Engineering	Construction	Professional Services	Goods & Services
African Americans	No Disparity	Disparity	No Disparity	Disparity	Disparity
Asian Americans	Disparity	No Disparity	Disparity	Disparity	Disparity
Hispanic Americans	No Disparity	Disparity	No Disparity	Disparity	Disparity
Native Americans	No Disparity	Disparity	No Disparity	Disparity	Disparity
Total MBE Firms	No Disparity	No Disparity	No Disparity	Disparity	Disparity
Nonminority Females	Disparity	Disparity	Disparity	Disparity	Disparity
Total M/WBE Firms	Disparity	Disparity	Disparity	Disparity	Disparity
Non-MWBE Firms	No Disparity	No Disparity	No Disparity	No Disparity	No Disparity

**BOLD** indicates substantial statistically significant disparity.



#### **Commendations**

The City of Baltimore is commended for investing the resources and providing guidance, direction, and support to ensure the delivery of a legally supportable and actionable study.

Taken overall, the 2022 Disparity Study and efforts being undertaken are significant and important indicators of the City's commitment to increasing access and opportunities for diverse businesses.

#### **Recommendations**

#### RACE- AND GENDER-NEUTRAL

- Staff Training on Business Formation
- Improve Payment Terms on City Contracts
- Implement a Contract Compliance Software System
- Reorganizing the Minority and Women's Business Opportunity Office

#### RACE- AND GENDER-BASED

- M/WBE Prequalification Requirements
- Networking and Procurement Events
- Adopt Annual Aspirational Goals
- Continue the M/WBE Program Sunset Review Process

